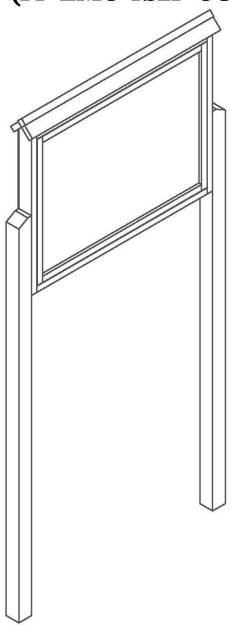
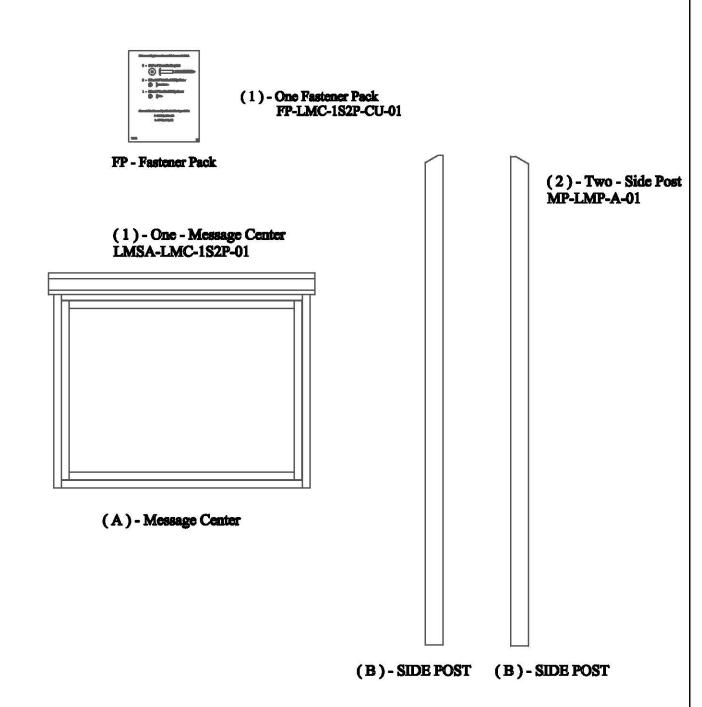
Large Message Center One Sided

For Fastener Pack (FP-LMC-1S2P-CU-01)

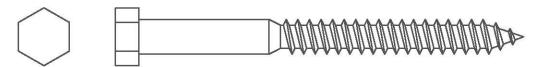


Before assembly, please make sure all components are included.

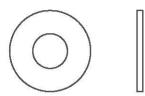


Before assembly, please make sure all fasteners are included.

4 - 3/8" x 4" Hex Head Lag Bolt

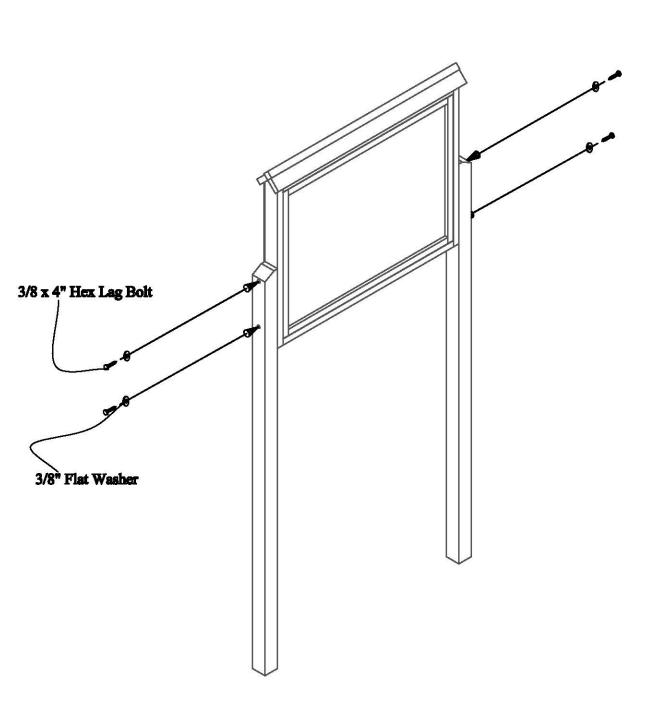


4 - 3/8" Flat Washer



Also needed for this assembly will be the following materials:

1 - 9/16" Socket Wrench



Align the pre drilled holes in the Posts with the pilot holes on the Message center and fasten them together with (1) - one 3/8" Flat Washer & (1) - one 3/8"x 4" Hex Lag Bolt per aligned hole.