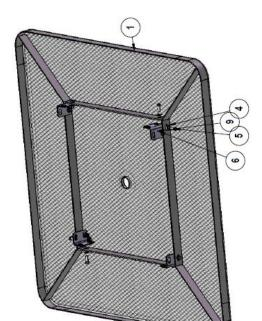


Assembly Instructions

D

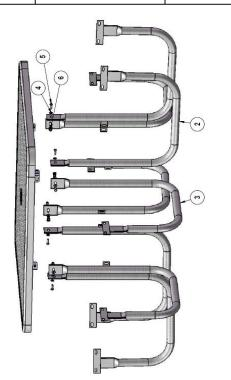
Step 1:

Square Top using specified hardware. Attach the Extension Tabs to the 46"



Step 2:

Attach the 358 Legs to the Extension Tabs using specified Hardware



Step 3:

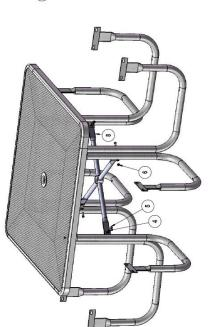
仐

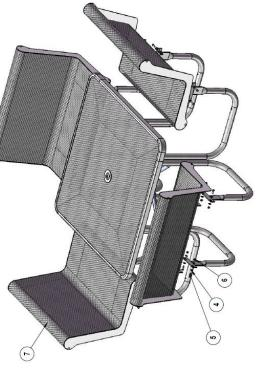
Step 4:

Attach the 3' Capri Seats to the 358 Legs using specified hardware. Attach the Cross-brace between the table

legs as shown using the specified

hardware.





Page 2 of 3 OCC Outdoors Products PH: 1-800-821-7670 EMAIL - occontact@occoutdoors.com Fax: 1-317-862-9422 Part #: OCC-358H-PC

В

D

D

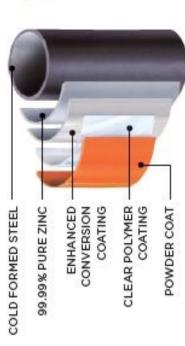
OCC Outdoors Thermoplastic Finish Properties



OCC Outdoors Thermoplastic Colors and Finish Properties

- Superior Adhesion
- Resistance to Cutting and Vandalism
 - · No Runs or Drips
- Smooth Finish Prevents Mold and Mildew
- Easily Repaired
 - · UV Protection
- Environmentally Friendly

OCC Outdoors Powder Coat Finish Properties



子

5

Powder Coat Properties OCC Outdoors 5 Layer

- · Uniform coating
- Durability
- · High-quality
- Attractive finish



3

OCC Outdoors Page 3 of 3

D

C